



## **Applications**

- Microwave antenna signal distribution
- Broadband delay-line and signal processing systems
- Frequency distribution systems
- Radar system calibration
- Phased array antenna systems, interferometric antenna arrays

#### **Features**

- 50 MHz 18 GHz
- High dynamic range
- Fully integrated unit
- Bias control circuits for laser and modulator

# **Externally Modulated Transmitter SITU3000**

0.05 – 18 GHz, 1550nm Externally Modulated Self-Contained Transmitter

The Emcore Small Integrated Transmitter Unit (SITU) is a high performance externally modulated transmitter for applications from 50 MHz to 18 GHz. The SITU3000 is a fully integrated unit that contains both the optics and the control electronics. Only DC input voltages and the RF signal are required for operation.

The units can be used to construct transparent links for antenna remoting. The broad bandwidth is intended for applications such as electronic warfare and Ku band systems. Other applications include delay lines and signal processing systems.

The system operates at a nominal wavelength of 1550 nm. Wavelength selected lasers on the ITU grid are also available for WDM applications.

## **Performance Highlights**

	Min	Typical	Max	Units
Frequency Range	.05		18	GHz
RF input power dBm	0		+25	dBm
Wavelength		1550		nm
Optical Output Power	6	7	8	dBm
Temperature Range	-40		70	°C

See following pages for complete specifications and conditions.

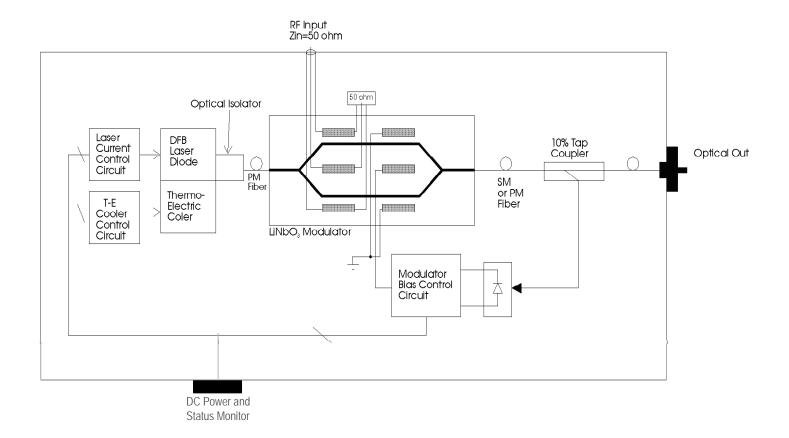
SITU3000 DATA SHEET – MAY 2008

## **Absolute Maximum Ratings**

Stresses in excess of the absolute maximum ratings can cause permanent damage to the device. These are absolute stress ratings only. Functional operation of the device is not implied at these or any other conditions in excess of those given in the operational sections of the data sheet. Exposure to absolute maximum ratings for extended periods can adversely affect device reliability.

Parameter	Symbol	Min	Max	Units
Operating Temperature (within specifications)	$T_OP$	-40	70	°C
Storage Temperature	T <sub>STG</sub>	-40	70	°C
RF Input	S <sub>in</sub>	0	25	dBm

# **Reference Block Diagram**



## **Optical Characteristics**

Parameter	Symbol	Condition	Min	Тур	Max	Unit
Wavelength	λ	-	1544	1550	1556	nm
Optical Output Power	$P_L$	-	6	7	8	dBm
Connector Return Loss	-	-	65			dB
Optical Connector Type		FC/APC				

Note: In order to prevent reflection-induced distortion degradation, the laser should be connected to an optical cable having a return loss of at least 55 dB for discrete reflections and 30 dB for distributed reflections.

#### **RF Characteristics**

Parameter	Condition	Min	Тур	Max	Unit
Operational Bandwidth		0.05		18	GHz
RF Input Impedance	-		50	-	Ω
RF Return Loss		9.5	15		dB
2 <sup>nd</sup> Harmonic Suppression	RF input 0 dBm		-60	-45	dBc
1 dB Compression Point		+20	+25		dBm
RF Connector	SMA (F) Type				

#### **Transmitter Performance**

#### (SITU3000 transmitter with 0 dBm RF input measured with HP83440C Photodiode with 0 dBm Optical Input Power)

Parameter	Symbol	Condition	Min	Тур	Max	Unit
Link Gain	G	@ 1 GHz		-35		dB
		@ 18 GHz		-44		
Noise Figure	NF	@ 10 GHz		41		dB
Input IP3	IIP3	@10 GHz		+30		dBm
Spurious Free Dynamic Range	SFDR	@ 10 GHz		105		dB/Hz <sup>2/3</sup>
Gain Variation		50 MHz to 1 GHz			5	dB
		1 GHz to 18 GHz		9	10	

#### **Link Performance**

#### (SITU3000 transmitter with 0 dBm RF input and SIRU3000 receiver with 0 dBm optical input)

Parameter	Symbol	Condition	Min	Тур	Max	Unit
Link Gain	G	@ 1 GHz		-44		dB
		@ 18 GHz		-48		
Noise Figure	NF	@ 10 GHz		44		dB
Input IP3	IIP3	@10 GHz		+30		dBm
Spurious Free Dynamic Range	SFDR	@ 10 GHz		100		dB/Hz <sup>2/3</sup>
Gain Variation		50 MHz to 1 GHz		2	5	dB
		1 GHz to 18 GHz		5	10	1

#### **DC Power**

Input Voltage	Max Current
+5	2 A
+15	0.1 A
-5	0.4 A
-15	01Δ

Information contained herein is deemed to be reliable and accurate as of issue date. EMCORE reserves the right to change the design or specifications of the product at any time without notice. Ortel, the Ortel logo, EMCORE, and the EMCORE logo are trademarks of EMCORE Corporation.

#### **EMCORE**

www.emcore.com

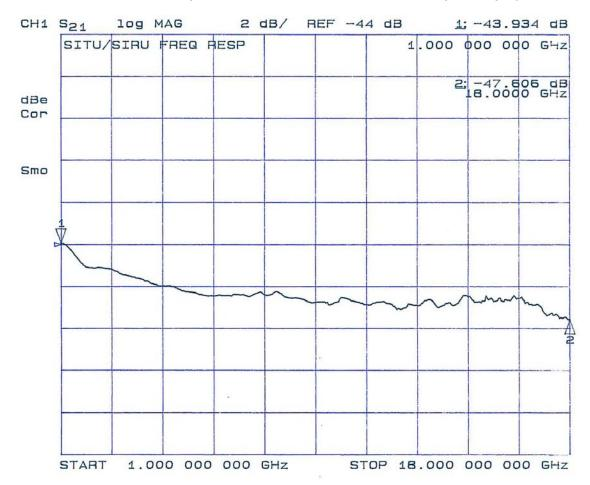
2015 West Chestnut Street Alhambra, California 91803-1542 Tel: 626-293-3400 Fax: 626-293-3428 For more information on this and other products:

Contact Sales at Emcore 626-293-3400 or visit www.emcore.com



# **Typical Frequency Response**

(SITU3000 transmitter with 0 dBm RF input and SIRU3000 receiver with 0 dBm optical input)

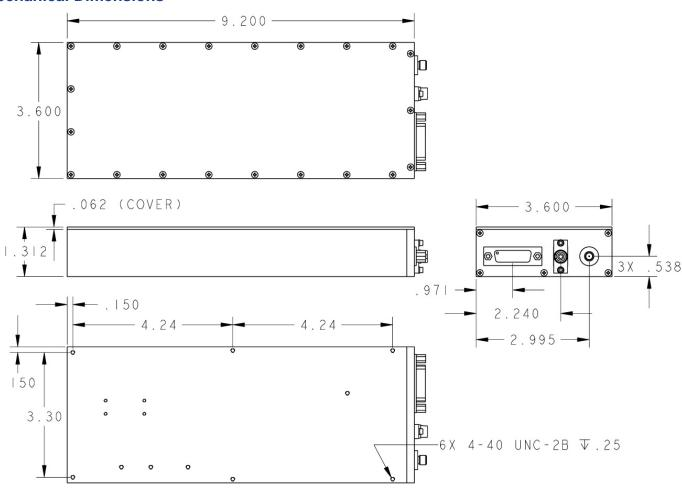


SITU3000 DATA SHEET – MAY 2008

# **Ordering Information**

SITU-3000

### **Mechanical Dimensions**

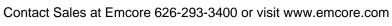


Information contained herein is deemed to be reliable and accurate as of issue date. EMCORE reserves the right to change the design or specifications of the product at any time without notice. Ortel, the Ortel logo, EMCORE, and the EMCORE logo are trademarks of EMCORE Corporation.

#### **EMCORE**

2015 West Chestnut Street Alhambra, California 91803-1542 Tel: 626-293-3400 Fax: 626-293-3428 www.emcore.com

# For more information on this and other products:





SITU3000 DATA SHEET – MAY 2008

#### **D-Connector Pin Out**

Pin	Function	Comments
1	+15 VDC	
2	-15 VDC	
3	+5 VDC	
4	-5 VDC	
5	Laser Current Monitor	1 V/A
6	Optical Power Monitor	0.25 V/mW
7	Reserved for factory use	
8	Reserved for factory use	
9	TX Power Control	0V off; 5V, on
10	NC	
11	NC	
12	GND	
13	GND	
14	GND	
15	Reserved for factory use	

# **Laser Safety**

#### **Class IIIb Laser Product**

FDA/CDRH Class IIIb laser product. All transmitter versions are Class IIIB laser products per CDRH, 21 CFR 2040 Laser Safety requirements. All versions are Class 3B laser products per IEC\*60825-1:1993.

Maximum Power = 8 dBm

Caution: Use of controls, adjustments and procedures other than those specified herein may result in hazardous laser radiation exposure.

\*IEC is a registered trademark of the International Electrotechnical Commission.

